

Features

- · Support independent and built-in use
- Adjustable output current with DIP switch
- · Flicker free
- IP20
- For luminaires of protection class I and protection class II
- 5-year warranty (please refer to the warranty condition)



Applications

Indoor office lighting · decorative lighting · residential lighting

Descriptions

LF-GIF038YZ is an isolated flicker-free LED driver with the maximum output power of 38W. Its rated input voltage ranges from 220 to 240Vac, output voltage from 9 to 42Vdc and its output current is adjustable from 700 to 1050mA via DIP switch with every 50mA as a step.

Product Model

LF - GIF 038 YZ

- Y: complies with certifications; Z: serial number
- 038: maximum output power: 38W
- G: isolated design; IF: indoor flicker-free LED driver

Lifud Technology Co., Ltd.



■ Electrical Characteristics

Model		LF-GIF038YZ							
	Output Voltage			9-42Vdc			9-40Vdc	9-38Vdc	9-36.5Vdc
	Output Current	700mA	750mA	800mA	850mA	900mA	950mA	1000mA	1050mA
	Ripple Current (100Hz)	<5%							
	Flicker	Complies with IEEE 1789-2015 standard.							
Output	CIE SVM	≤0.4							
	IEC-Pst	≤1.0							
	Current Tolerance	±5%							
	Temperature Drift	±10%	±10%						
	Startup Time	<0.5S@230Vac							
	Rated Input Voltage	220-240Vac							
	Input Voltage Range	198-264Vac							
	DC Input Voltage Range	180-264Vdc ^①							
	Input Frequency	0/50/60Hz							
	Input Current	0.28A max.							
	PF	≥0.95							
Input	THD	≤10%							
	Efficiency	≥90%®							
	Inrush Current	≤27A [®]							
	Loading Quantities of Circuit Breaker	Model	1	B10	C10		B16	C16	
		Quantity	(pcs)	25	30		40	48	
	Leakage Current	≤0.7mA							
	Standby Power Consumption	≤0.5W							
	Open Circuit	<55Vdc							
Protections	Short Circuit Hiccup mode (auto-recovery)								
	Overload	If the maximum load is exceeded by a defined internal limit, the LED Driver turns off the LED output. The driver will recover automatically once the overload is eliminated.							
	Operating Temperature	-30°C - +50°C							
F	Operating Humidity	20-95%RH (no condensation)							
Environment Descriptions	Storage Temperature/ Humidity	-30°C - 80°C (6 months in Class I environment); 10-95%RH (no condensation)							
	Atmospheric Pressure	86-106kPa							



■ Electrical Characteristics

Surge	L-N	1kV	
	Certifications	ENEC, CE, CB, UKCA, RCM	
	Withstanding Voltage	I/P-O/P: 3.75kV&5mA&60S	
	Insulation Resistance	I/P-O/P: >100MΩ@500VDC	
Safety & EMC	Safety Standards	CB:IEC61347-1:2015 IEC61347-1:2015/AMD1:2017 IEC61347-2-13:2014 CE:EN 61347-2-13:2014/A1:2017 EN 61347-1:2015/A1:2021 EN 62493:2015 IEC61347-2-13:2014/AMD1:2016 ENEC:EN 61347-2-13:2014/A1:2017 EN 61347-1:2015/A1:2021 EN IEC62384:2020 RCM:AS 61347.2.13:2018 & AS/NZS 61347.1:2016+A1 UKCA-LVD:EN 61347-1:2015/A1:2021, EN 61347-2-13:2014/A1:2017 EN 62493:2015	
	EMI	CE-EMC: EN55015, EN61000-3-2, EN61000-3-3	
	EMS	CE-EMC: EN61000-4-2,3,4,5,6,11	
	IP Rating	IP20	
Other	RoHS	RoHS 2.0 (EU) 2015/863	
Parameters	Tc Max	80°C	
	Warranty	5 years [®]	
Testing Equipment	AC power source: CHROMA6530, digital power meter: CHROMA66202, oscilloscope: Tektronix DPO3014, DC electronic load: M9712B, LED board, constant temperature and humidity chamber, lightning surge generator: Everfine EMS61000-5B, rapid group pulse generator: Everfine EMS61000-4A, spectroanalyzer: KH3935, hi-pot tester: EEC SE7440, flicker tester (flicker-free coefficient test) Everfine LFA-3000, etc.		
Test Remark	If there are no special remarks, the above parameters are tested at the ambient temperature of 25°C, humidity of 50%, maximum output power and input voltage of 230Vac/50Hz.		



■ Electrical Characteristics

1. It is recommended that user install over voltage protection, under voltage protection and surge protection devices in the power supply circuits of light fixtures to ensure electricity safety.

2. The LED driver used in combination with the end device is one of the accessories of the whole light fixture, and the EMC of the whole light fixture is not only susceptible to the driver itself, but to the LED light fixture and the whole light fixture's wiring. Thus, the manufacturer of LED light fixture should re-confirm the EMC of the whole light fixture before the whole light fixture is finished.

Remarks

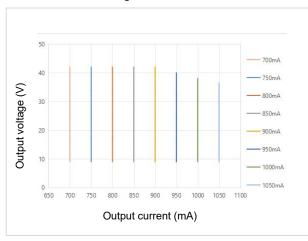
- 3. The test conditions of the circuit breaker configuration quantity are the same as those of the inrush current.
- 4. The PC cover, casing and end cap for assembling the LED driver in the light fixture must meet the fire rating of UL94-V0 or above.
- 5. It is prohibited to be built into in-track lights, integrated downlights, etc.
- 6. The product CANNOT meet the single harmonic requirements of the European standard EN61000-3-2 below 35% load.

Notice:

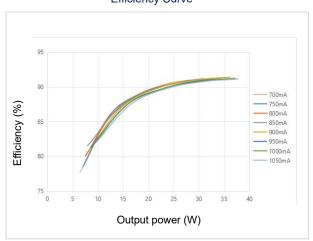
- ①: DC input is only for emergency with the maximum using time of 90 mins.
- ②: The efficiency is ≥90% when the output current is 900mA and the output voltage is 42V.
- ③: @200uS
- ④: 5 years @Tc≤71°C

■ Product Characteristic Curves

Working Window Curve



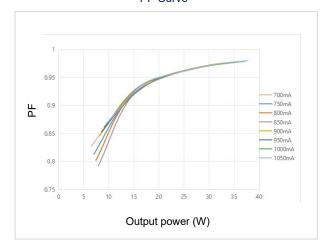
Efficiency Curve



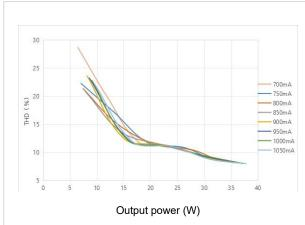


■ Product Characteristic Curves

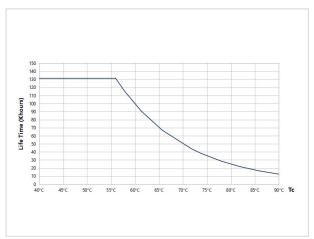
PF Curve



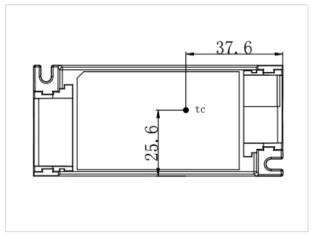
THD Curve



Lifetime Curve



Tc Point Testing Diagram



■ Product Definitions

Product Terminal

INPUT		OUTPUT		
AC-L	Input terminal of AC live wire	LED+	Positive electrode output of LED driver	
AC-N	Input terminal of AC neutral wire	LED-	Negative electrode output of LED driver	



■ Product Definitions

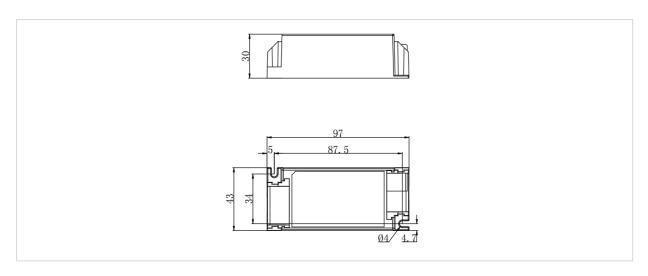
Product DIP Switch

I rated (CC)	1	2	3
700mA	-	-	-
750mA	-	-	ON
800mA	-	ON	-
850mA	-	ON	ON
900mA	ON	-	-
950mA	ON	-	ON
1000mA	ON	ON	-
*1050mA	ON	ON	ON

Remark: "-": shift OFF. "*": default current. DIP when power on is NOT allowed. Please disconnect the AC power before DIP.

■ Structure & Dimensions (unit: mm)

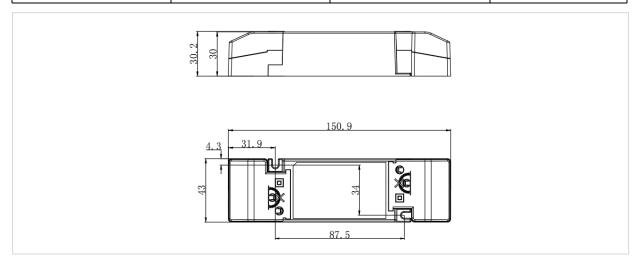
Model	Overall Appearance Dimension (L*W*H)	Distance between 2 Positioning Holes	Diameter of Positioning Hole
LF-GIF038YZ (Internal)	97*43*30 mm (±0.5mm)	87.5*34 mm (\pm 0.2mm)	4 mm





■ Structure & Dimensions (unit: mm)

Model	Overall Appearance Dimension	Distance between 2 Positioning	Diameter of Positioning
	(L*W*H)	Holes	Hole
LF-GIF038YZ (External)	150.9*43*30.2 mm (±0.5mm)	87.5*34 mm (±0.2mm)	4 mm



Remark: End caps should be purchased separately and shipped as accessories.

■ Packaging Specifications

Model	LF-GIF038YZ
Carton Size	385*285*210mm (L*W*H)
Quantity	15 pcs/layer; 6 layers/ctn; 90 pcs/ctn
Weight	0.09 \pm 5%kg/pc; 9.03 \pm 5%kg/ctn



■ Transportation and Storage

1. Transportation

- · Suitable transportation means: vehicles, boats and aeroplanes.
- In transit, it is necessary to prepare awnings for rain or sun protection. Moreover, please keep civilized loading and unloading to prevent the vibration or impact of LED driver as much as possible.

2. Storage

The storage of LED driver shall conform to the standard of Class I environment. When using LED drivers which
have been stored for more than 6 months, please re-test them firstly. Do not use them unless they are tested
to be qualified.

Cautions

- Please use Lifud LED driver according to its parameters in the specification, otherwise the LED driver may malfunction.
- · Using any incompatible light fixtures or those that have not been certified may cause fire, explosion or other risks.
- Man-made damage is beyond the scope of Lifud warranty service.

Remark: Lifud Tecnology Co., Ltd. reserves the right to interpret any contents of this specification.